

A-711 Series Relay, Automatic Dropout, Rated up to 600 Amps, 29 Vdc

Product Facts

- SPST NO, Double break
- **■** Gasket sealed
- Auxiliary contacts available
- Meets many requirements of MIL-PRF-6106



See Part Number Listing on Last Page

Performance Data

Electrical Characteristics

Contact Arrangement — SPST NO, Double Break

Operating Voltage, Max. — 29 Vdc **Resistive Rating** — 600 Amps

Pickup Voltage, Max. — 17 Vdc

Dropout Voltage, Max. — 14 Vdc, except for A-711 which is 1 to 5 Vdc

Pickup Current, Max. — 490 Amps Dropout Current at any Contactor Voltage — 150 ± 15 Amps, except for

Voltage — 150 ± 15 Amps, except for A-711R which is S1 — 135 ± 15 Amps and S2 — 235 ± 20 Amps

General Characteristics Temperature Range —

-55°C to +71°C

Operating Cycles (Life) at Rated Resistive Load, Min. — 25,000 cycles

Operating Period, Max. — 3 min. **Weight, Max.** —

A-711JF, A-711JF — 3 lbs 13 oz A-711Z — 3 lbs 6 oz A-711R — 3 lbs 5 oz

Coil Characteristics

Duty Cycle — Intermittent

Coil Current, Max. — A-711AJ, A-711JM — 2 Amps

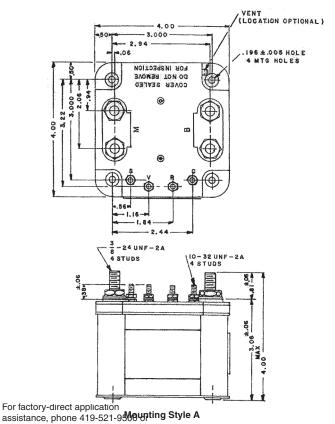
A-711Z — 0.6 Amp A-711R — 1.0 Amp

A-/11R — 1.0 Amp **Coil Voltage, Nom.** — 28 Vdc

Signal Resistor — 20 0hm ± 10%,

Coil Res., "C" Term. to "GND" — 36 Ohm ± 10%

For factory-direct application assistance, phone 419-521-9500 or fax 419-526-2749.



.25 A3 **(** A2 **(** A1 000 **(** \bigcirc С .56 TYP \bigcirc -VENT, LOCATION OPTIONAL -3/8-24 UNF-2A 4 STUDS 8-32 UNC-2A 6 STUDS MAX 03 093± 8

-4.00 -3.00

Mounting Style B

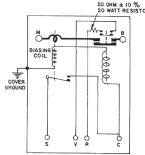
www.te.com

fax 419-526-2749.

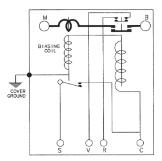


A-711 Series Relay, Automatic Dropout, Rated up to 600 Amps, 29 Vdc (Continued)

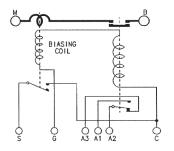
Circuit Configurations (Consult factory for other available circuit configurations)



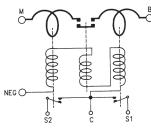




Circuit Configuration 2



Circuit Configuration 3



Circuit Configuration 4

HARTMAN Part Number	Construction Type	Mounting Style	Coil Type	Circuit Config.	TE Part Number
A-711JF	Gasket/Vented	Α	Intermittent	1	1-1616109-6
A-711JM	Gasket/Vented	А	Intermittent	2	1-1616109-7
A-711Z	Gasket/Vented	В	Intermittent	3	6-1616071-3
A-711R	Gasket/Vented	А	Intermittent	4	1-1616109-8

For factory-direct application assistance, phone 419-521-9500 or fax 419-526-2749.

to change.